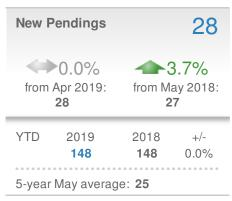
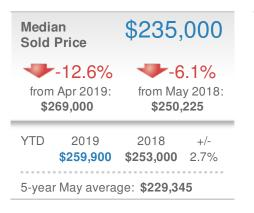
SmartCharts

## May 2019 33953

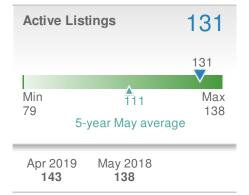
New Listings		20	
+-16.7%		+-23.1%	
from Apr 2019:		from May 2018:	
24		26	
YTD	2019	2018	+/-
	<b>158</b>	<b>185</b>	-14.6%
5-year May average: <b>22</b>			













82

61

81



